

EQUITY • QUALITY • COLLABORATION • COMMUNITY

# **MEMORANDUM**

TO:	The Honorable JB Pritzker, Governor
	The Honorable Tony McCombie, House Minority Leader
	The Honorable Don Harmon, Senate President
	The Honorable John Curran, Senate Minority Leader
	The Honorable Emanuel "Chris" Welch, Speaker of the House

FROM: Dr. Tony Sanders *M* State Superintendent of Education

DATE: June 28, 2024

SUBJECT: Full-Day Kindergarten Task Force

The Illinois State Board of Education respectfully submits this interim report on behalf of the state superintendent of education and the Full-Day Kindergarten Task Force to the General Assembly, governor, and chairperson of the State Board of Education to fulfill the requirements of 105 ILCS 5/10-22.18e.

This report is transmitted on behalf of the State Superintendent of Education. For additional information, please contact Dana Stoerger, Executive Director, Legislative Affairs at (217) 782-6510 or <u>dstoerge@isbe.net</u>.

cc: Secretary of the Senate Clerk of the House Legislative Research Unit State Government Report Center

#### Table of Contents

Executive Summary	2
Full-Day Kindergarten	4
Figure One: Full-Day & Half-Day Kindergarten Offering by District Type (2021-22 School Year)	7
Table One – Enrollment in Pre-K and Kindergarten 2017-23	7
Table Two – KIDS Participation Rates 2017-23	7
Table Three – Overall Readiness of Kindergarten Students 2017-23	8
Table Four: % Readiness in the Three Developmental Areas and Four Domains	8
Figure Two: District Locale Designation	12
Table 5: Current Availability of Classroom Space	13
Table 6. Availability of Land for Expansion	13
Table 7: Current and Future Needs to Offer Full-Day Kindergarten	14
Table 8: Anticipated Startup Costs	15
Concluding Remarks	19
Appendices	20
Appendix A – Membership List	21
Appendix B – Task Force Charge	22
Appendix C – Meeting One Presentation	24
Appendix D – MentiMeeting1	27
Appendix E – KTFMeetingII11724	31
Appendix F: KTF3272024	39
Appendix G: Full-Day Kindergarten Survey Questions	48

# **Executive Summary**

Illinois School Code  $(105 \text{ ILCS } 5/10-22.18e)^1$  creates the Full-Day Kindergarten Task Force for the purpose of conducting a statewide audit to inform the planning and implementation of full-day kindergarten.

The task force may recommend that the Illinois State Board of Education (ISBE) consider an additional criterion when granting a waiver to the establishment of full-day kindergarten for two additional years under 105 ILCS 10-22.18(b) ISBE shall make a final determination regarding this additional factor and provide public notice of that determination by no later than July 1, 2025.

The task force, in addition to identifying an additional criterion, also must recommend a means of ranking "... [a] school district ... in the top 25% of capital funding need by the Full-Day Kindergarten Task Force."

To these ends, the Full-Day Kindergarten Task Force met five times, beginning on November 27, 2023. There are two required reports that the task force must submit to the General Assembly and Office of the Governor. The first, an interim report, must be submitted no later than June 30, 2024. The final report must be submitted no later than January 31, 2025.

The work of the task force members in the meetings of November 27, 2023; January 17, 2024; and March 27, 2024, included that they familiarize themselves with their assignment and identify data and a means to collect it to inform the task force's collective considerations.

Task force members identified the following benefits and challenges to the implementation of the fullday kindergarten requirement:

Benefits:

- Additional learning time and the need for it in the development of academic skills is apparent, especially for those children who come from families identified as low-income.
- Additional time in a full-day kindergarten classroom also is helpful in supporting social and emotional development.
- Full-day kindergarten allows for partnership opportunities between teachers and families.

Challenges:

- Space (e.g., current availability as well future access to)
- Transportation (e.g., availability of equipment, scheduling for, and cost of)
- Staffing (e.g., assignability and teacher shortages)
- Scheduling (e.g., impact of full-day kindergarten on the ordinary and usual scheduling of the school)
- Food services
- Funding (i.e., challenges within contexts where there is not the likelihood of accessing additional local funding)

<sup>&</sup>lt;sup>1</sup> Public Act 103-0410.

• Program quality (e.g., ensuring that a change in/increase to instructional time is used in ways that will capitalize on the additional learning time and opportunities for supporting academic and social and emotional growth)

Based upon these ideas, a survey was developed and shared with task force members so they could provide feedback. The survey then was administrated during April and May 2024 with districts that are not currently offering full-day programming. They were asked to provide information pertaining to classroom space and availability of land to meet the requirements of PA 103-0894, among other questions. This information will inform the task force as it develops its recommendations. Data submitted by respondents suggests that space, staffing, and costs; the uncertainties tied to available and assignable licensed staff; student enrollment over time; and sustainability in relation to developing and implementing high-quality programming are among the realities the task force must keep in mind as it engages in its work.

At the June 25, 2024 meeting, task force members identified additional areas of inquiry based upon the survey data in the development of recommendations for the final report:

- A discussion on the types of issues that would allow for a district to defer implementation of Full-Day Kindergarten.
- That any recommendations for an additional criterion are 'reasonable and feasible' for districts.
- The need for state funding for the implementation of Full-Day Kindergarten.
- Data on where those districts with Full-Day Kindergarten 'house' their current programming (e.g., in an elementary school, early learning center), and the percentage of the operating and reserve budgets necessary for the implementation of Full-Day Kindergarten for those districts that currently do not offer it.
- For those districts that currently do not offer Full-Day Kindergarten, when it is feasible to do so (i.e., the constraints that limit the implementation of Full-Day Kindergarten even if a waiver is granted).

# Full-Day Kindergarten

Kindergarten as a distinct "grade band" was introduced in the United Stated in the last quarter of the 19<sup>th</sup> century. This introduction largely benefited children from White and middle- and upper-class families, but within a generation, the notions that grounded the nature of childhood and the role of early education in developing the assets a child brought with him or her increased the numbers of children receiving instruction in a kindergarten as well as the number of states that offered at least one *publicly funded* kindergarten.<sup>2</sup> More specifically, between 1874 (the first time in which kindergarten was reported as a distinct grade band/means of organizing a classroom) and 1892, there was an increase from one publicly funded program (in St. Louis) and kindergarten reported in 10 states to over 1,300 kindergartens in 39 states -- approximately 450 or 35% of which were publicly funded.<sup>3</sup>

In the first half of the 20<sup>th</sup> century, the number of children attending kindergarten continued to increase, but there were stark differences in attendance between northern and southern states as well as between urban and rural areas.<sup>4</sup> In particular, a higher percentage of 3- to 6-year-old children attended kindergarten in northern states as well as a greater number of children in or near urban areas.<sup>5</sup>

Generally:

- In the first quarter of the 20<sup>th</sup> century, approximately 9% of children aged 4-6 attended kindergarten.
- By 1920, approximately 11% of children aged 4-6 received kindergarten instruction.
- In 1930, approximately 15% of children aged 5-6 received kindergarten instruction.
- By 1950, approximately 16% of children aged 5-6 received kindergarten instruction.
- By 1970, approximately 72% of children aged 4-6 received kindergarten instruction.

As of 2023:6

• Seventeen states and the District of Columbia require that children attend kindergarten.

<sup>&</sup>lt;sup>2</sup> It is important to note that the movement from a largely private venture to that of a public good did not occur based upon a tacit set of agreements of a singular purpose of such an experience on the development of young children. Rather, like many educational innovations since the later portion of the 19<sup>th</sup> century in the United States, the "implementation of" was in tension with the multiple purposes and populations for whom the programming was intended to serve.

The case of public kindergarten is no different in that when it was first publicly funded the purposes and those for whom these purposes were identified were in tension (e.g., kindergarten based upon a notion of the child as one with great inquisitiveness and through which kindergarten will support the emergence of this quality *and* the purpose of kindergarten as means of "Americanization" for immigrant children and Native American children).

<sup>&</sup>lt;sup>3</sup> Whitebook, M., Alvarenga, C., & Zheutlin, B. (2022) *The Kindergarten Lessons We Never Learned*, Early Childhood History, Organizing, Ethos, and Strategy Project. University of California – Berkeley.

<sup>&</sup>lt;sup>4</sup> The differences in attendance derived from differing circumstances based upon geography, local values on what and how children should learn, available funding, availability of workforce, and other related issues.

<sup>&</sup>lt;sup>5</sup> Ibid.

<sup>&</sup>lt;sup>6</sup> Education Commission of the States K-3 Policies.

• Sixteen states and the District of Columbia require districts to offer full-day kindergarten, and 44 states plus the District of Columbia require districts to offer at least half-day kindergarten.

In Illinois:

- In the first quarter of the 20<sup>th</sup> century, approximately 4% of children ages 4-6 attended kindergarten.
- By 1920, approximately 18% of children aged 4-6 received kindergarten instruction.
- In 1930, approximately 25% of children aged 5-6 received kindergarten instruction.
- By 1950, approximately 22% of children aged 5-6 received kindergarten instruction.
- By 1970, approximately 81% of children aged 4-6 received kindergarten instruction.

In particular to Illinois, were four additions to the Illinois School Code that memorialized the requirement for a district to offer kindergarten, modified this requirement over time to require full- or half-day programs, and then required all districts to offer no less than a full-day program.

PA 84-0018 created the first reference to kindergarten as a specific grade band in the Illinois School Code. Second, this reference was further clarified with the addition, in 1985, of a distinction between full-day and half-day kindergarten:

After July 1, 1970, to establish and maintain kindergartens for the instruction of children in accordance with rules and regulations prescribed by the State Board of Education. Such kindergartens may provide for either a 1/2 day or a full day of attendance for pupils enrolled therein (105 ILCS 5/10-20.19a).<sup>7</sup>

Third, PA 102-894,<sup>8</sup> requires districts to continuing offering either a full-day or half-day kindergarten program until the 2027-28 school year. Beginning in the 2027-28 school year, "... each school board must establish a kindergarten with full-day attendance and *may* establish a kindergarten with half-day attendance."<sup>9</sup>

Finally, PA 103-410<sup>10</sup> (which served as impetus for the work of the Full-Day Kindergarten Task Force) provides that unit and elementary districts that did not or were unable to offer full-day kindergarten as of October 1, 2022, could apply for an extension of the 2027-28 school year implementation deadline for two additional years if:

- 1. The school district Evidence-Based Funding (EBF) percentage of adequacy was 76% or below in fiscal year 2023, or
- 2. The school district is ranked in the top 25% capital funding need by the Full-Day Kindergarten Task Force, but has yet to receive capital funding as of the date of the application, or
- 3. The school district meets a criterion set by the State Board of Education based on the Full-Day Kindergarten Task Force.

<sup>&</sup>lt;sup>7</sup> Originally PA 84-18, which was repealed by PA 102-0894, effective May 20, 2022.

<sup>&</sup>lt;sup>8</sup> 105 ILCS 5/10-22.18(a), effective May 20, 2022.

<sup>&</sup>lt;sup>9</sup> Ibid.

<sup>&</sup>lt;sup>10</sup> 105 ILCS 5/10-22.18(b,), effective August 2, 2023.

Thus, the determination of an additional criterion served as a point of departure in meeting the task force charge. The first meeting on November 27, 2023, provided opportunity for task force members to introduce themselves (Appendix A – Membership List) and share the charge (Appendix B – Task Force Charge).<sup>11</sup> They also considered recent data that included the numbers of full-day and half-day kindergarten enrollment in Illinois elementary and unit districts and longitudinal <u>Kindergarten Individual</u> <u>Development Survey (KIDS) Data<sup>12</sup></u> (Appendix C – Meeting One Presentation). <sup>13</sup>

Specifically, the task force charge requires that it consider two aspects in the development of recommendations:

- 1. A recommendation for a means of ranking "... [a] school district...in the top 25% of capital funding need by the Full-Day Kindergarten Task Force," and
- A additional criterion set by the State Board of Education based on the Full-Day Kindergarten Task Force's recommendations under subsection (b) of Section 10-22.18e of [Illinois School] Code.<sup>14</sup>

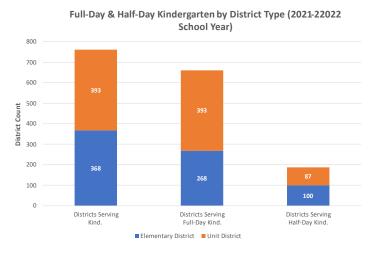
The subsequent figures and tables were shared at the first meeting based upon the rationale that PA 103-410 was enacted to create the greatest likelihood of school experiences leading to the positive, wholistic development of children in Illinois. The number of kindergarten classrooms by full- and half-day offerings, enrollment in programming, and other data were considered to be a reasonable point of departure in identification of the initial vision and values of the task force members based upon their expertise and experiences.

<sup>&</sup>lt;sup>11</sup> All agendas and meeting minutes for the Full-Day Kindergarten Taskforce will be included as appendices in the final report submitted to the Illinois General Assembly and Governor's Office on or before January 31, 2025. <sup>12</sup> KIDS is an observational tool designed to help teachers, administrators, families, and policymakers better understand the developmental readiness of children entering kindergarten. The observational data is collected by the kindergarten teacher, at minimum, and during the first 40 days of instruction. It is essential to keep in mind that KIDS is designed to provide information on the *readiness* for kindergarten and is *not* in indication of teacher quality or *ability and/or capacity* of a child. KIDS is a point in time summary of what a child demonstrates as is collected and interpreted by an observer in a naturalistic setting of the child's classroom.

<sup>&</sup>lt;sup>13</sup> KIDS is organized in three developmental areas, four learning domains, and the required 14 readiness measures. The three developmental areas and their respective domains are: Social and Emotional Development (Domain I – Approaches to Self-Regulation and Domain II – Social and Emotional Development); Language and Literacy Development (Domain III – Language and Literacy Development); and Math (Domain IV – Math). Five of the 14 state of Illinois readiness measures are from Domains I and II, five readiness measure are in Domain III, and four readiness measures are in Domain IV.

<sup>&</sup>lt;sup>14</sup> Subsection (b) of 10.22-18e provides data points that the task force collects and uses for the purpose of identifying additional criteria through which a district can receive a waiver for implementation of full-day kindergarten in the 2027-28 school year.

Figure One: Full-Day & Half-Day Kindergarten Offering by District Type (2021-22 School Year)<sup>15</sup>



### Table One – Enrollment in Pre-K and Kindergarten 2017-23<sup>16</sup>

	Prekindergarten	Kindergarten Enrollment
2017-18	83,664	132,064
2018-19	87,063	129,692
2019-20	79,777	130,713
2020-21	66,827	120,110
2021-22	74,619	124,808
2022-23	80,835	121,812

# Table Two – KIDS Participation Rates 2017-23

	<b>KIDS Participation Rate</b>
2017-18	81%
2018-19	90%
2019-20	90%
2020-21	63%
2021-22	85%
2022-23	87%

<sup>&</sup>lt;sup>15</sup> These data include districts that offer both a full-day and half-day program. If that is the case, then the district is included (counted) in the center (Full-Day) *and* righthand (Half-Day) columns.

<sup>&</sup>lt;sup>16</sup> Neither pre-K nor kindergarten are compulsory grades in Illinois. Even so, data suggests that many more families enroll their children in public school district kindergarten than do so in a state-funded pre-K program.

	% Readiness in 3	% Readiness in 2	% Readiness in 1	% Readiness in 0
	Areas	Areas	Area	Areas
2017-18	24%	18%	17%	42%
2018-19	26%	17%	18%	39%
2019-20	29%	18%	17%	37%
2021-22	28%	17%	17%	38%
2022-23	30%	17%	17%	36%

#### Table Three – Overall Readiness of Kindergarten Students 2017-23

### Table Four: % Readiness in the Three Developmental Areas and Four Domains

	Social and Emotional		
	Development (Domain I		
	<ul> <li>Approaches to Self-</li> </ul>	Language and Literacy	
	Regulation and Domain II	Development (Domain III –	
	<ul> <li>– Social and Emotional</li> </ul>	Language and Literacy	Math (Domain IV –
	Development)	Development)	Math)
2017-18	49%	44%	30%
2018-19	53%	46%	33%
2019-20	56%	47%	35%
2021-22	55%	46%	34%
2022-23	58%	48%	36%

More specifically, the November 27, 2023, meeting provided task force members with opportunities to respond to the following prompts (Appendix D – MentiMeeting1) as a means to identify "first thoughts" tied to the implementation of PA 103-410:

- 1. Why do you believe full-day kindergarten is important for children and families?
- 2. When you think about challenges to the implementation of full-day kindergarten, what comes to mind?
- 3. Please share any other questions or ideas that may inform the work of our task force.

Broadly, the aforementioned generated the following themes:

#### Why do you believe full-day kindergarten is important for children and families?

- Additional learning time and the need in the development of academic skills is apparent, especially for those children who come from families identified as low-income.
- Additional time in a full-day kindergarten classroom also is helpful in *supporting social and emotional development*.
- Full-day kindergarten allows for *partnership opportunities between teachers and families*.

When you think about challenges to the implementation of full-day kindergarten, what comes to mind?

- **Space** (e.g., current availability as well future access to)
- Transportation (e.g., availability of equipment, scheduling for, and cost of)
- **Staffing** (e.g., assignability and teacher shortages)
- Scheduling (e.g., impact of full-day kindergarten on the ordinary and usual scheduling of the school)
- Food services
- **Funding** (i.e., challenges within contexts where there is not the likelihood of accessing additional local funding)
- **Program quality** (e.g., ensuring that a change in/increase to instructional time is used in ways that will capitalize on the additional learning time and opportunities for supporting academic and social and emotional growth).

#### Please share any other questions or ideas that may inform the work of [the] task force.

- Data that may further clarify the legislative requirement:
  - o Academic data (e.g., KIDS data, Illinois Assessment of Readiness [IAR] data)
  - Demographic data of the districts where there are not currently any full-day kindergarten programs (i.e., for a sense of assignability/staffing needs)
  - Fiscal data (e.g., EBF, transportation data, and the like)

The aforementioned data points were reviewed with task force members at the January 17, 2024, meeting to ensure accuracy in understanding as well as to tie these ideas to specific portions of the task force charge (Appendix E – KTFMeetingII11724). Two threads of discussion resulted.

First, a triad of interrelated interests serves as the foci of task force discussion: **cost, space,** and **staffing.** For instance, the notion of **cost** considered current local and state funding as well as the (im)possibility of obtaining further additional funding to meet the requirements of PA 103-410. Relatedly, **space** -regardless of available funding -- was recognized as important and as a potential limitation. Put differently, it is likely that there are districts that can, in theory, "afford" to operate one or more full-day kindergarten classrooms. However, space limitations currently and in the foreseeable future make it unlikely, in fact, that full-day kindergarten programs can be made operational in these districts .<sup>17</sup> Finally, task force members noted that the **staffing** challenges faced in the P-12 sector are exacerbated

<sup>&</sup>lt;sup>17</sup> Task force members used the term "landlocked districts" to get at the ideas that, regardless of cost, there may be instances in which a district is unable to obtain any additional land needed for classroom space due to location/district boundaries.

by assignability requirements  $^{\rm 18}$  and the delivery of developmentally appropriate kindergarten instruction.  $^{\rm 19}$ 

Second, the themes of **additional learning time** and **development of academic skills** identified in the previous meeting were further refined. Task force members asked about the "relationship," if any, between extant data from KIDS and required state of Illinois testing beginning in Grade 3<sup>20</sup> and, more importantly, if and how extant data may be used to show the importance of full-day kindergarten offerings for the overall development of a child.

The meeting of March 27, 2024, meeting provided a more detailed set of data that derived from variability between enrollment numbers alone and the KIDS data shared in November 2023 and

<sup>19</sup> Here, the central theme of the task force was the student/teacher ratio. In other words, what is the developmentally appropriate "balance" between number of students in a kindergarten classroom and the number of necessary teachers in support of this development?

A few task force members made the point that were a district to currently offer two half-day programs with one teacher, the student teacher for each section is 15:1. PA 103-410 could mean, assuming the district could not hire another teacher with the appropriate endorsement for purposes of assignability, that the full-day offering would require the district to offer a single section of full-day kindergarten with a student teacher ratio of 30:1.

Numerous task force members stated that this is neither developmentally appropriate nor, more broadly, in the best interests of students or the teacher.

<sup>20</sup> Please note that the notion of "relationship between" should be read in the broadest possible fashion insofar as kindergarten is not a compulsory grade of attendance in Illinois and KIDS is an observational protocol whereas the IAR is a standardized assessment. Thus, not all children who completed the IAR in Grade 3 underwent the KIDS assessment. Also, the requirements of KIDS administration are limited to only a small subset of the full set of domains.

The very different purposes of the assessments and how data is "collected" suggest that while a picture can be painted from two points in time, it is essential that one is very cautious in making any statement about growth or lack thereof between KIDS readiness and Grade 3 IAR results.

<sup>&</sup>lt;sup>18</sup> Task force members appeared to broadly agree that staffing was central to consider in light of space and staffing. In particular, staffing includes both assignability as well as number of teachers who would, in a given district, be necessary to teach the sections of kindergarten and maintain a reasonable student/teacher ratio.

In the case of the former, *assignability* refers to the grade bands that an educator with a Professional Educator License affixed with a specific endorsement may be "assigned" to teach. Prior to 2013 when Illinois moved from a system of certificates to a system of licensure, an individual who completed an educator preparation program in Elementary Education (Type 03) could be assigned to any grade between K and Grade 5 (and, if the individual completed additional coursework and field experiences, she or he could also be assigned to teach Grades 6 through 9). An individual who held a certificate in Early Childhood (Type 04) could be assigned to classrooms serving children Birth through Grade 3.

In 2013, the grade bands changed in that one holding an Elementary endorsement could be assigned to classrooms serving children in first through sixth grade whereas an individual holding an Early Childhood endorsement could be assigned to a classroom that served children Birth through Grade 2.

The "residue" of the lack of overlap at the kindergarten grade was a point of distinction insofar as some taskforce members focused upon staffing as *assignability* whereas others suggested that *assignability* is not at issue. Rather it is the paucity of individuals currently entering into the teaching profession that is at issue (i.e., the "problem" is not preparation or grade bands allowable on the current elementary and early childhood endorsement; rather, the issues are of the larger ecology of "teaching as a profession").

responses to task force member questions generated at the January 17, 2024, meeting based upon this data as well as the task force charge.<sup>21</sup>

In sum, the data presented at the March 27, 2024, meeting (Appendix F: KTF3272024) in response to the queries of task force members as well as in the development of an instrument to collect data identified in the task force charge contain:

- 1. Enrollment in kindergarten as pulled from the ISBE Student Information System.
- 2. KIDS data that includes the 2017-18 school year through the 2022-23 school year.

The number of full-day and half-day kindergarten programs was determined<sup>22</sup> through the identification and application of business rules that classified student enrollment as part of full-day,<sup>23</sup> half-day,<sup>24</sup> or hybrid<sup>25</sup> programming.

Also, a draft survey was shared with task force members for feedback prior to finalizing and releasing to those districts that were identified as offering half-day (21 districts and 94 schools) and hybrid (15 districts and 25 schools) programming in the 2023-24 school year (Appendix G: Full-Day Kindergarten Survey Questions). The survey was released on April 25, 2024, and closed on May 31, 2024. The response rate for the survey was 80.56%.

Categories from the National Center for Education Statistics (NCES) were used to identify distinct locales to provide additional interpretive context. NCES classifies territories in the United States into four types of locales – rural, town, suburban, and city – and each type is divided into three subtypes based on population size or proximity to populated areas. The locale classifications expand on standard urban and

- [T]he number of elementary and unit school districts in the state that are currently offering kindergarten, including the number offering full-day kindergarten, the number offering part-day kindergarten, and the number offering both part-day kindergarten and full-day kindergarten;
- [T]he number of students currently enrolled in kindergarten in the state, including the number enrolled in full-day kindergarten, the number enrolled in part-day kindergarten, the total number enrolled in either part-day kindergarten or full-day kindergarten, and the number of children on any waitlists for part-day or full-day kindergarten;
- [F]or all elementary and unit school districts, an estimate of the number of students eligible for kindergarten;
- [F]or all elementary and unit school districts that do not currently offer full-day kindergarten, an analysis of their space utilization rate and an assessment of district capacity to provide space for full-day kindergarten classrooms;

<sup>24</sup> The overall daily average of student attended fall between .74 and .01 (i.e., 75% to 100% of students attend half-day kindergarten).

<sup>&</sup>lt;sup>21</sup> As a reminder, the task force charge required collection of the following:

<sup>• [</sup>F]or all elementary and unit school districts that do not currently offer full-day kindergarten and are found to have insufficient capacity to provide space for full-day kindergarten classrooms, an estimate of the costs associated with providing full-day kindergarten classrooms.

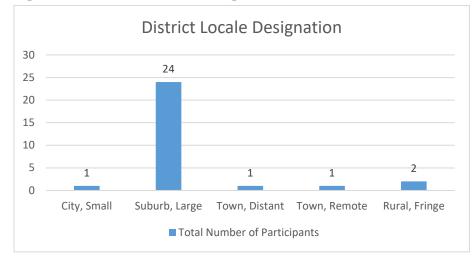
 <sup>&</sup>lt;sup>22</sup> Determining this number was necessary to identify the population for survey administration.
 <sup>23</sup> The overall daily average of student attended fall between .75 and 1.0 (i.e., 75% to 100% of students attend full-day kindergarten).

<sup>&</sup>lt;sup>25</sup> A hybrid district is a district where neither full-day enrollments nor half-day enrollments are the majority/75% or more students (e.g., 60% full day/40% half day, 50% full day/50% half day, 31% full day/69% half day).

rural designations defined by the U.S. Census Bureau, and each type of locale is either urban or rural in its entirety.<sup>26</sup>

- City Midsize: Territory inside an urbanized area and inside a principal city with population fewer than 250,000 and greater than or equal to 100,000.
- City Small: Territory inside an urbanized area and inside a principal city with population fewer than 100,000.
- Suburban Large: Territory outside a principal city and inside an urbanized area with population of 250,000 or more.
- Town Distant: Territory inside an urban cluster that is more than 10 miles and less than or equal to 35 miles from an urbanized area.
- Town Remote: Territory inside an urban cluster that is more than 35 miles from an urbanized area.
- Rural Fringe: Census-defined rural territory that is less than or equal to five miles from an urbanized area, as well as rural territory that is less than or equal to 2.5 miles from an urban cluster.

Figure Two provides the NCES locale designation for survey respondents.



### Figure Two: District Locale Designation

The survey consisted of nine questions, which requested information on items listed in the task force charge tied to current state of affairs (e.g., current number(s) of buildings with available classrooms, square footage of these classrooms); future space needs based upon enrollment projections; and the availability of and access to land. Survey results and themes identified from open-ended questions are shared Tables 5 through 8.

<sup>&</sup>lt;sup>26</sup> Additional information how "locale" is classified can be found on the <u>NCES Education Demographic and</u> <u>Geographic Estimates webpage</u>. Also, the <u>Locale Lookup</u> map tool provides an easy way to see locales assigned to different locations.

Table 5 shows buildings in the district that are not currently used for -- but could be made available for -- classroom space without creating different facilities issue(s).

Response	Count	Percent
Some Available Space	2	6.90%
No Available Space	13	48.28%
Not Applicable	14	44.83%

#### Table 5: Current Availability of Classroom Space

Note that many respondents selecting "Not Applicable' shared additional detail on "what" and "why" for this response (e.g., there is no available classroom space available;<sup>27</sup> the number of current students in half-day programs is of such a size that the transition from half-day to full-day kindergarten does not require any additional space need).

The requirement for all elementary and unit districts to offer full-day kindergarten as legislated by PA 102-894 and PA 103-410 also means there may be some instances in which a district, even if granted a waiver, would not be able to access or purchase land on which to construct the necessary space to offer full-day kindergarten.

Thus, respondents also were asked to identify if additional land was needed and was it *available* and/or *accessible*.

Responses	Count	Percent
Yes.	10	34.48%
No, or we have determined what is available is too far away to be		
functional.	5	17.24%
Somewhat. Not directly adjacent, but close enough to be workable.	5	17.24%
Unknown. We have not explored this question.	7	24.14%
N/A	2	6.90%

### Table 6. Availability of Land for Expansion

Table 7 provides responses to queries developed to provide additional insight into relevant potential constraints that could impact the ability of a district to meet the requirements set forth in PA 102-894 even if a district were eligible and/or received a waiver as provided in PA 103-410.

<sup>&</sup>lt;sup>27</sup> A survey question that requested information on additional space needed to offer full-day kindergarten resulted in answers that ranged from 2,000 square feet to 21,000 square feet.

	Strongly Agree (4)	Agree (3)	Disagree (2)	Strongly Disagree (1)	N/A
Have adequate space utilizing current school buildings.	8	6	3	8	4
Reorganize how classrooms are used within current school buildings in order to have adequate space. This may include reorganizing attendance centers and/or reorganizing within a school building.	6	6	3	5	9
Need to purchase land for new addition or school building.	3	1	3	11	11
Need to build an addition of classrooms to current school buildings in order to have adequate space.	11	0	6	3	9
Need to build an addition for other spaces (cafeteria, gymnasium, specialist classrooms, office space, etc.) to current school buildings in order to have adequate space.	9	2	5	4	9
Need to build a new school building in order to have adequate space.	2	1	2	12	12
Have sufficient land available to complete the necessary construction (whether to existing buildings or of a new building), if needed.	8	3	5	3	10
Have adequate financial resources to build a new school building, if needed.	1	0	4	9	15
Have adequate financial resources to build an addition to a current school or schools, if needed.	2	3	7	6	11
Have voter support to pass a building referendum (approval of the new building or addition(s)), if needed.	2	0	4	9	14
Have voter support to pass a bond referendum to support a new building or addition(s) (approval of bond issue for a new building or addition), if needed.	2	1	5	7	14
Have adequate pool or access to potential new teaching staff to support full-day kindergarten.	1	11	6	3	8

### Table 7: Current and Future Needs to Offer Full-Day Kindergarten

In addition to space and land needs, the survey requested information on the estimated cost of expansion from half-day to full-day offerings. (See Table 8.) NCES codes are applied to provide the reader with an indication of a district's size and general location within Illinois.<sup>28</sup> Responses suggest that variability in estimated costs and capacity make the decision to implement the full-day kindergarten

<sup>&</sup>lt;sup>28</sup> Note that the numbers of districts that submitted survey data as shared in Table 2 does not equal the number of districts that responded to the item that provides data on startup costs insofar as not all districts responded to this item.

requirement complex. Respondents and task force members appeared to agree that those areas serve as the pillars that must be kept in mind in light of program development and sustainability (e.g., space, staffing, transportation, and the like) at the November 2023 meeting.

District Locale Type	Response
	Demonstrans (200,000
Suburb, Large	Renovation: \$800,000     Staffing: \$500,000
	• Staffing: \$500,000
	Supplies and materials: \$60,000
	Curriculum revision: \$10,000
	Total: \$1.37 M
Suburb, Large	<ul> <li>\$19,000,000 in building additions/renovations</li> </ul>
	• \$2,100,000 in 19 new staff, including custodians, speech language
	pathologists, teachers, paraprofessionals
	<ul> <li>\$80,000 in additional transportation costs</li> </ul>
	Unknown utility cost increases
City, Small	Renovations and Additions
	<ul> <li>School 1: \$5,900,000 - \$6,200,000</li> </ul>
	<ul> <li>School 2: \$4,800,000 - \$5,100,000</li> </ul>
	<ul> <li>School 3: \$4,600,000 - \$5,100,000</li> </ul>
	• School 4: \$5,700,000 - \$6,200,000
	• School 5: \$5,400,000 - \$5,900,000
	• School 6: \$1,400,000 - \$2,000,000
	• School 7: \$1,000,000 - \$1,500,000
	• School 8: \$6,500,000 - \$7,000,000
	• School 9: \$1,900,000 - \$2,200,000
	Transportation: \$2,070,000 for additional buses at all sites.
	Additional teachers: Will need to double our kindergarten teaching force.

#### Table 8: Anticipated Startup Costs

Suburb, Large	<ul> <li>\$450,000 for increased staffing</li> </ul>
	<ul> <li>\$28 M to construct an addition</li> </ul>
	<ul> <li>\$500,000 operating cost increase</li> </ul>
	\$400,000 for transportation
Suburb, Large	• \$19,200,000: Capital investment for additions to six of seven
	elementary buildings (ONE TIME)
	• \$200,000-\$250,000: Additional curriculum resources (ONE TIME)
	<ul> <li>\$60,000: Additional furniture/fixtures for existing half-day</li> </ul>
	kindergarten classrooms (ONE TIME)
	• \$1,100,000: Estimated additional staffing cost (12.5 certified and
	four classified staff) (ONGOING)
Rural Fringe	<ul> <li>\$75,000: Per additional teacher (# is TBD)</li> </ul>
	<ul> <li>\$200,000: Additional bus routes</li> </ul>
	\$250,00: Additional furniture, materials, and services
Suburb, Large	<ul> <li>\$10,000,000: Building an addition to School 1</li> </ul>
	<ul> <li>\$350,000 per year: Five additional teachers</li> </ul>
	<ul> <li>\$100,000: Additional bus routes</li> </ul>
	• \$120,000: Additional support services (SLP, SW, Psych, OT, PT)
	\$60,000: Additional Encore teachers
Suburb, Large	<ul> <li>\$1,000,000: Hire 12 new kindergarten teachers</li> </ul>
	(This is an annual ongoing cost increasing every year.)
	<ul> <li>\$ 125,000: Hire one new administrator</li> </ul>
	(This is an annual ongoing cost increasing every year.)
	<ul> <li>\$ 90,000: Hire one new special ed teacher</li> </ul>
	(This is an annual ongoing cost increasing every year.)
	<ul> <li>\$ 90,000: Hire one new speech pathologist</li> </ul>
	(This is an annual ongoing cost increasing every year.)
	<ul> <li>\$ 70,000: Staff lunch supervision</li> </ul>
	(This is an annual ongoing cost increasing every year.)
	• \$ 800,000: Add eight buses and drivers to transportation team
	(annual ongoing cost)
	• \$ 75,000: Purchase more 1:1 devices and various curriculum
	items
	• \$ 250,000: Allowance to equip new kindergarten classrooms
	with supplies and furniture
	• \$20,000,000: Build an addition onto School 1 or School 2 for
	classroom and supporting spaces
	Total estimate of \$22,500,000 to get started Year 1 and then about
	\$2.2 million annual ongoing costs every year to keep the program
	going.

Suburb, Large	<ul> <li>\$160,000: Loss of full-day kindergarten tuition</li> <li>\$30,000: Adapt current room to kindergarten room with furniture and curriculum</li> </ul>
	<ul> <li>\$65,000: Additional teacher in the first year</li> </ul>
	<ul> <li>\$35,000: Additional paraprofessional</li> </ul>
Suburb, Large	<ul> <li>\$28,000,000-\$35,000,000: Renovation and addition costs</li> </ul>
Sabaro, Large	<ul> <li>\$600,000: Eight additional certified staff (annual recurring cost</li> </ul>
	plus annual pay increases)
	<ul> <li>\$350,000: Three additional bus routes (annual recurring driver</li> </ul>
	cost, one-time and annual recurring bus cost)
	<ul> <li>\$50,400: New annual recurring utility cost for additions</li> </ul>
Suburb, Large	<ul> <li>\$120,000: 1.5 additional full-time equivalent (FTE)</li> </ul>
	<ul> <li>\$300,000: Loss of tuition received</li> </ul>
Suburb Lorge	
Suburb, Large	<ul> <li>\$19,450,200: Building addition at School 1</li> <li>\$1,200,000: Appual operational costs (staffing, convises, and</li> </ul>
	<ul> <li>\$1,200,000: Annual operational costs (staffing, services, and supplies)</li> </ul>
Suburb Lorge	supplies)
Suburb, Large	<ul> <li>Ongoing, additional costs for the shift from a half-day to full-day program amount to approximately \$800,000. Since no significant construction costs have been incurred, the most significant expenses are for additional staffing (salaries and benefits), with secondary costs attributed to equipment, supplies, and minor building renovations. As long as we are able to continue running the program without the need for additional construction, it is expected that future annual costs for the full- day program will persist around this level, with eventual increases over time due to rising salaries and inflation pressure.</li> </ul>
Suburb, Large	<ul> <li>Added capital improvements and staff FTE have already been included in current and future budgets and financial projections.</li> </ul>
Suburb, Large	<ul> <li>\$2,000,000: Building an addition to an School 1 (only if needed)</li> <li>\$160,000: Two additional teachers (depending on enrollment)</li> </ul>
Suburb, Large	• \$2.5 million: Add six mobile classrooms to School 1
	<ul> <li>\$100,000: Curriculum (Sc/SS Play-Based Learning)</li> </ul>
	• \$1.2 million: 13 teachers
	• \$200,000: Technology
	• \$700,000: Furniture/materials
	• \$50,000: Bus drivers

Suburb, Large	<ul> <li>\$9,900,000: Building additions and renovations to School 1, School 2, School 3, and School 4</li> <li>Roughly \$1.3 million in the 2027-28 school year for additional personnel and materials</li> </ul>
Suburb, Large	<ul> <li>\$9.9 million - Addition at School 1</li> <li>2 Teachers - \$160,000</li> <li>2 Custodians - \$70,000</li> <li>SLP Teacher - \$100,000</li> <li>.5 Secretary - \$25,000</li> </ul>

As indicated previously, the survey also included open-ended questions providing opportunity to expand upon select questions. Broadly, **cost** was identified as the most important factor the task force should consider that may impact its recommendations as required by 105 ILCS 5/10-22.18e. Respondents provided explanations of what/how **cost** was understood through examples, such as:

- Need for a future/proximity of a previous referendum (need for construction)
- Staffing costs
- Transportation costs

The notion of **uncertainty** emerged as a concurrent theme. Respondents expressed their understanding of the notion through examples tied to enrollment, cost of start-up and program sustainability, and availability of the numbers of licensed personnel required to deliver programming.

**Cost** coupled with **uncertainty** provided the ground for final thoughts from respondents that might assist the task force in developing recommendations. More specifically, consideration of the resources **needed to** offer a full-day kindergarten program and the **availability** of these resources ought to ground a recommendation for "... [a]n additional criterion [for] granting a waiver" developed upon the realities of developing and implementing a program (e.g., additional funding through Early Childhood Construction Grants, ISBE-developed guidance that contemplates timeline needed for implementation of developmentally appropriate programming, as well as examples of such programming).

In sum, respondents shared that any recommendations that are developed should include the necessary resources to best ensure that the purposes of full-day kindergarten to support the wholistic development of a child are met through the implementation of the law.

# Concluding Remarks

The interim report was shared at the June 12, 2024, task force meeting in preparation for a motion to approve at the June 25, 2024, meeting to meet the submission deadline to the General Assembly and the Office of the Governor on or before June 30, 2024.<sup>29</sup>

At the June 25, 2024 meeting, task force members identified additional areas of inquiry based upon the survey data in the development of recommendations for the final report:

- A discussion on the types of issues that would allow for a district to defer implementation of Full-Day Kindergarten.
- That any recommendations for an additional criterion are 'reasonable and feasible' for districts.
- The need for state funding for the implementation of Full-Day Kindergarten.
- Data on where those districts with Full-Day Kindergarten 'house' their current programming (e.g., in an elementary school, early learning center), and the percentage of the operating and reserve budgets necessary for the implementation of Full-Day Kindergarten for those districts that currently do not offer it.
- For those districts that currently do not offer Full-Day Kindergarten, when it is feasible to do so (i.e., the constraints that limit the implementation of Full-Day Kindergarten even if a waiver is granted).

The work of the task force will continue through the remainder of 2024 and toward the identification of:

- 1. A recommendation for a means of ranking "... [a] school district...in the top 25% of capital funding need by the Full-Day Kindergarten Task Force," and
- 2. A additional criterion (for the delay of implementing full-day kindergarten) set by the State Board of Education based on the Full-Day Kindergarten Task Force's recommendations under subsection (b) of Section 10-22.18e of this Code.

In accordance with 105 ILCS 5/10-22.18e, ISBE will submit the recommendations in its final report due to the General Assembly and Governor's Office no later than January 31, 2025.

<sup>&</sup>lt;sup>29</sup> There was no quorum at the June 25, 2024 meeting. Please note that Rules and Procedures adopted by the Full-Day Kindergarten Taskforce allow for a meeting to proceed without a quorum but that no action may be taken on an item.

# Appendices

#### Appendix A – Membership List



Dr. Tony Sanders, State Superintendent of Education Dr. Steven Isoye, Chair of the Board

100 N. First Street • Springfield, IL 62777 • isbe.net

#### Full Day Kindergarten Task Force October 2023

Kate Ansorge Managing Director, Real Estate Solutions

Dr. Kevin Blankenship Superintendent, Winchester CUSD #1 & Scott-Morgan CUSD #2

Dr. Robert Bruno President, Glenn Ellyn District #41 Board of Education

Dr. Tiffany Brunson Superintendent, Elementary School District #59

Kimberly Devore Coordinator of Business Services, Norridge School District #80

Laura Garcia Parent

Leslie Harder Kindergarten Teacher, Maplewood Elementary School

Kimberly Hefner Principal, Hollywood Elementary

Dr. Jason Helfer Chief Education Officer-Instruction, Illinois State Board of Education

Megan Hillegass Dual Language Early Childhood Special Education Teacher, Valleyview School District 365U Marcy Joerger Administrator-Programming, Capital Development Board

Ralph Martire Executive Director, Center for Tax and Budget Accountability

Leslie McKinily Chief Officer of Early Childhood Education, Chicago Public Schools

Dr. Lori Motsch Superintendent, New Lenox School District #122

Julian Orozco Parent

Dr. Kimako Patterson Chief of Staff, Illinois State Board of Education

Arnita Scott Kindergarten Teacher, Dolton West School District #148

Christopher Silagi Assistant Superintendent, Community Unit School District #200

Nick ZuHone Parent

100 N. First Street • Springfield, IL 62777-0001

#### Appendix B – Task Force Charge

#### 105 ILCS 5/10-22.18e)

Sec. 10-22.18e. Full-Day Kindergarten Task Force.

(a) The Full-Day Kindergarten Task Force is created for the purpose of conducting a statewide audit to inform the planning and implementation of full-day kindergarten in the State and shall, at a minimum, collect, analyze, and report the following:

(1) the number of elementary and unit school districts in the State that are currently offering kindergarten, including the number offering full-day kindergarten, the number offering part-day kindergarten, and the number offering both part-day kindergarten and full-day kindergarten;

(2) the number of students currently enrolled in kindergarten in the State, including the number enrolled in full-day kindergarten, the number enrolled in part-day kindergarten, the total number enrolled in either part-day kindergarten or full-day kindergarten, and the number of children on any waitlists for part-day or full-day kindergarten;

(3) for all elementary and unit school districts, an estimate of the number of students eligible for kindergarten;

(4) for all elementary and unit school districts that do not currently offer full-day kindergarten, an analysis of their space utilization rate and an assessment of district capacity to provide space for full-day kindergarten classrooms;

(5) for all elementary and unit school districts that do not currently offer full-day kindergarten and are found to have insufficient capacity to provide space for full-day kindergarten classrooms, an estimate of the costs associated with providing full-day kindergarten classrooms;

(6) recommendations on how available capital funds for full-day kindergarten might be disbursed to school districts to prioritize districts most in need of State resources; and

(7) other data or recommendations that would support the State or individual school districts in offering full-day kindergarten. Such recommendations may include an analysis of other start-up or categorical costs associated with offering full-day kindergarten.

(b) Based on the findings reported under subsection (a) of this Section, the Task Force may recommend that the State Board of Education consider an additional criterion when granting a waiver under subsection (b) of Section 10-22.18 of this Code. The State Board of Education shall make a final determination regarding this additional factor and provide public notice of that determination by no later than July 1, 2025.

(c) Members of the Full-Day Kindergarten Task Force shall be appointed by no later than October 1, 2023 and shall possess the expertise needed to complete the report and recommendations. Members appointed to the Task Force must reflect the racial, ethnic, and geographic diversity of this State. Task Force members shall include all of the following:

(1) The State Superintendent of Education or the Superintendent's designee.

(2) Three members appointed by the State Board of Education with relevant expertise.

(3) One member who represents the Capital Development Board, appointed by the State Superintendent of Education.

(4) One member from an organization with expertise in school construction and facilities financing, appointed by the State Superintendent of Education.

(5) One member from an organization with expertise in local, State, and federal tax and budget related issues, appointed by the State Superintendent of Education.

(6) One member of a statewide professional teachers' organization who is a kindergarten teacher, appointed by the State Superintendent of Education.

(7) One member of another statewide professional teachers' organization who is a kindergarten teacher, appointed by the State Superintendent of Education.

(8) One member who represents a statewide organization of school business officials and has experience overseeing schools with kindergarten programs, appointed by the State Superintendent of Education.

(9) One member who represents a statewide organization of principals and has experience overseeing schools with kindergarten programs, appointed by the State Superintendent of Education.

(10) One member who represents a statewide organization of school boards and has experience overseeing schools with kindergarten programs, appointed by the State Superintendent of Education.

(11) Three members who are parents of students, one of whom is from an urban elementary or unit school district, one of whom is from a rural elementary or unit school district, and one of whom is from a suburban elementary or unit school district, all appointed by the State Superintendent of Education.

(12) One member who represents a statewide organization of school districts and has experience overseeing schools with kindergarten programs, appointed by the State Superintendent of Education.

(13) One member who represents an elementary or unit school district that is a Tier 3 or Tier 4 school district as defined by Section 18-8.15 of this Code and that does not currently offer full-day kindergarten, appointed by the State Superintendent of Education.

(14) One member who represents a school district serving a community with a population of 500,000 or more, appointed by the State Superintendent of Education.

(15) One member who represents a rural elementary or unit school district, appointed by the State Superintendent of Education.

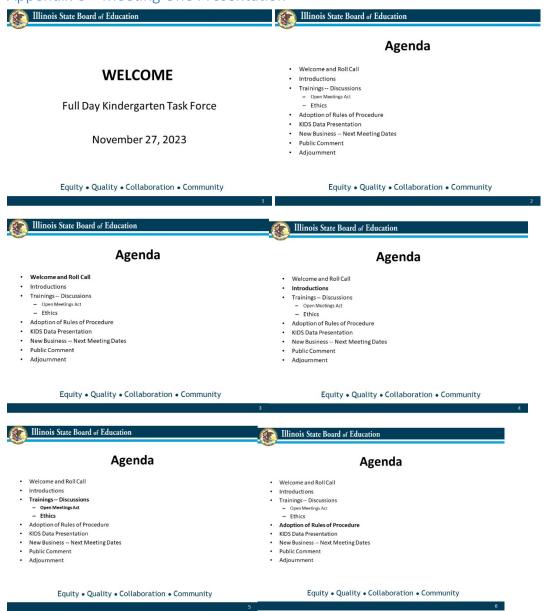
(d) The Full-Day Kindergarten Task Force shall meet at the call of the State Superintendent of Education or the Superintendent's designee, who shall serve as the chairperson. The State Board of Education shall provide administrative and other support to the Task Force. Members of the Task Force shall serve without compensation.

(e) The Full-Day Kindergarten Task Force shall issue an interim report by June 30, 2024 and a final report to the General Assembly and Governor's Office no later than January 31, 2025.

(f) Upon issuing its final report, the Full-Day Kindergarten Task Force is dissolved.

(Source: P.A. 103-410, eff. 8-2-23.)

#### Appendix C – Meeting One Presentation



#### Illinois State Board of Education

#### Illinois State Board of Education

#### Law - 105 ILCS 5/10-22.18

- Kindergarten is for the instruction of children between the ages of 4 and 6 years and funded out of the school funds of the district.
- numeeu out of the school runos of the district. Until the 2027-2028 school year, upon petition of at least 50 parents or guardians of children between the ages of 4 and 6, residing within any school district and within one mile of the public school where such kindergarten is proposed to be established, the board of directors shall, if funds are available, establish a kindergarten is proposed to be established. The public school designated in the petition and maintain it as long as the annual average daily attendance therein is not less than 152.
- Until the 2027-2028 school year, the board may establish a kindergarten with half-day attendance or with full-day attendance; however, if the board establishes full-day kindergarten, it shall also establish half-day kindergarten.
- Beginning with the 2027-2028 school year, each school board must establish a kindergarten with full day attendance and may establish a kindergarten with half day attendance. Full day and half day kindergarten should be developmentally appropriate and provide opportunities for play-based learning.

An elementary or unit school district that does not offer full-day kindergarten as of October 1, 2022, may, by action of the State Board of Education, apply for an extension of the 2027-2028 school year implementation deadline for 2 additional years if one of the following criteria are met: — the school edistrict is funded below 76% of adequacy according to the Evidence-Based Funding formula under Section 18-8.15 of this Code in Fiscal Year 2023; — the school editoria to result be the 10.25% of could be funded with 56.01 Dead to the problement of the the 10.25% of could be funded and the funded below 10.00% of the funded be

Law - 105 ILCS 5/10-22.18

- the school district is ranked in the top 25% of capital funding need by the Full-Day Kindergarten Task Force, but has yet to receive capital funding as of the date of the application; or
- the school district meets a criterion set by the State Board of Education based on the Full-Day Kindergarten Task Force's recommendations under subsection (b) of Section 10-22.18e of this Code.

# Illinois State Board of Education

#### Charge - 105 ILCS 10-22.18e

- The number of elementary and unit school districts in the State that are currently offering kindergarten, including the number offering full-day kindergarten, the number offering part-day kindergarten, and the number offering both part-day kindergarten and full-day kindergarten;
- The number of students currently enrolled in kindergarten in the State, including the number enrolled in full-day kindergarten, the number enrolled in part-day kindergarten, the total number enrolled in either part-day kindergarten or full-day kindergarten, and the number of children on any waitists for part-day or full-day kindergarten. 2.
- 3 For all elementary and unit school districts, an estimate of the number of students eligible for kindergarten;
- The terminary and only school districts, an estimate of which marked of subcence engine of kindegrapher.
   For all elementary and unit school districts that do not currently offer full-day kindergarten, an analysis of their space utilization rate and an assessment of district capacity to provide space for full-day kindergarten classrooms.
   For all elementary and unit school districts that do not currently offer full-day kindergarten and are found to have insufficient capacity to provide space for full-day kindergarten classrooms.
   Recommendations on how available capital funds for full-day kindergarten classrooms.
   Recommendations on how available capital funds for full-day kindergarten classrooms.
   Other data or recommendations that would support the State or individual school districts in offering full-day kindergarten. Sub recommendations may include a kindergarten.

### Illinois State Board of Education

#### Charge – 105 ILCS 10-22.18e

- The Task Force may recommend that the State Board of Education consider an additional criterion when granting a waiver under 10-22.18 of the Illinois School Code.
- The State Board of Education shall make a final determination regarding this additional factor and provide public notice of that determination by no later than July 1, 2025.
- The Full-Day Kindergarten Task Force shall issue an interim report by June 30, 2024
- The Full-Day Kindergarten Task Force shall issue final report to the General Assembly and Governor's Office no later than January 31, 2025.

#### Illinois State Board of Education

Welcome and Roll Call

tings Ac - Ethics

Adoption of Rules of Procedure KIDS Data Presentation New Business -- Next Meeting Dates Public Comment Adjournment

Introductions Trainings -- Discussions

.

#### Agenda

# Illinois State Board of Education



Equity • Quality • Collaboration • Community

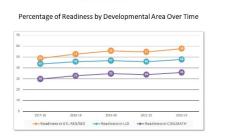


#### Illinois State Board of Education


#### KIDS Data

#### KIDS Data

Illinois State Board of Education



Percentage of Readiness in All Three Areas by Student Group Over Time





### Appendix D – MentiMeeting1

### Why do you believe full day K is important for children and families?

Provide equitable access to all students and give our students a great start in their educational journey.	Development of skills	Full day K provides an opportunity to give all children a developmentally appropriate K experience.	More learning time equals more learning
The amount of knowledge they gain in full day is a great foundation for their future education.	More time for social/educational benefits	To help build social emotional skills	To provide early learning opportunities for all

### Why do you believe full day K is important for children and families?

To provide a strong foundation in not only social skills but both academic building blocks in reading and math. As teachers we are here to help them learn as they are growing....it takes a full day and cooperation at home Additional learning experiences and chances to be part of the school community. Additional support for low income children who did not have adequate pre k

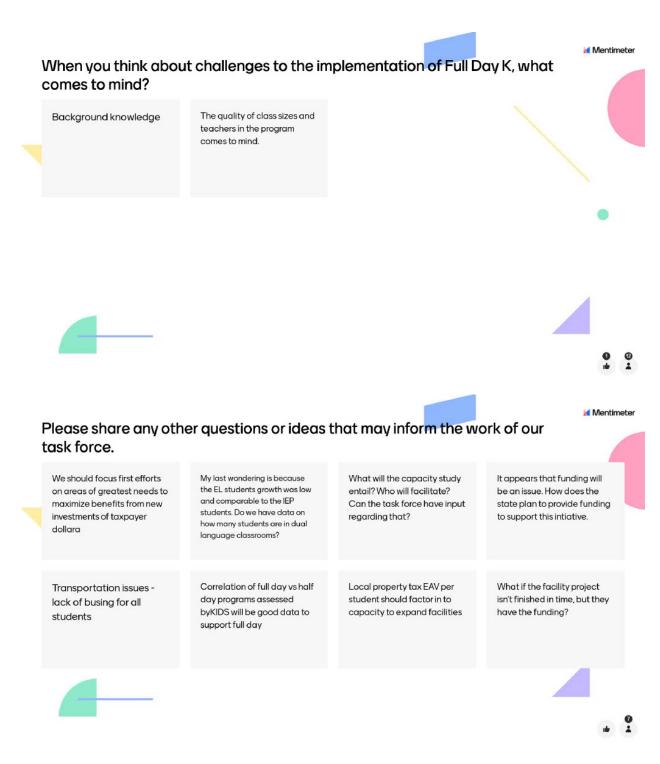
Mentimeter





Mentimeter

/hen you think abo omes to mind?			
Facilities	Staffing	Scheduling	Attendance
Transportation	building spacestaffing concerns	Teacher shortages and space	Hiring additional staff and finding space
			e • • Mentir
/hen you think abcomes to mind?	out challenges to the im	plementation of Full D	
	out challenges to the im	plementation of Full D Classroom space, staffing	
omes to mind?			She ace in buildings for more classrooms. Finding



🖬 Mentimeter

# Please share any other questions or ideas that may inform the work of our task force.

How will we address staffing issues with districts that have the funding available, however they can't fins staff? EBF Tier should be considered in timing as well.

Do we have data from Kindergarten to 1st grade? This would be useful to determine impact K has on overall educational programming.





# **Full-Day Kindergarten Task Force**

January 17, 2024



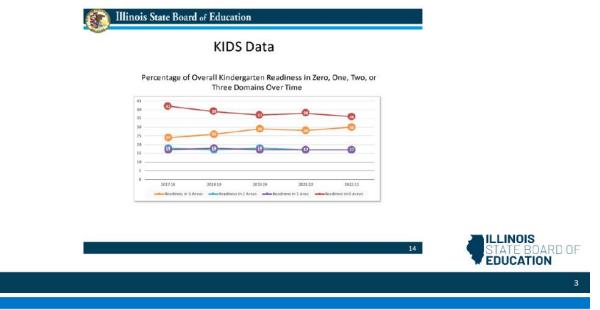
# **Full-Day Kindergarten Task Force Data**

Full-Day Kindergarten Task Force members made a request at the Nov. 27, 2023, meeting for "n size" data pertaining to the three "% readiness" scans provided in the KIDS data presentation.

The original slide presented at the Nov. 27 meeting is shared on the next slide prior to the table(s) that include the requested data.



# **Data on Overall Readiness**

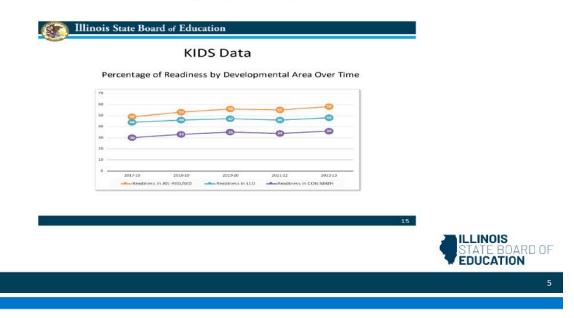


# Table 1: 2018-2023 - N and % in Zero, One, Two, and Three Domains

YEAR	N	n ZERO Domains	% ZERO Domains	n ONE Domain	% ONE Domain	n TWO Domains	% TWO Domains	n THREE Domains	% THREE Domains
2018	105,869	44,032	42%	18,251	17%	18,613	18%	24,973	24%
2019	116,219	45,100	39%	20,395	18%	20,218	17%	30,506	26%
2020	118,854	43,907	37%	20,174	17%	20,840	18%	33,933	29%
2022	110,101	42,189	38%	18,299	17%	18,341	17%	31,272	28%
2023	105,603	38,047	36%	17,890	17%	18,121	17%	31,545	30%

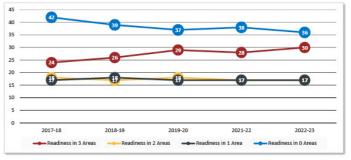


# Data on Readiness by Developmental Area



# **KIDS** Data

Percentage of Overall Kindergarten Readiness in Zero, One, Two, or Three Domains Over Time



STATE BOARD OF

66

Year	N	n - ATL - REG/SED	% - ATL REG/SED	n - LLD	% - LLD	n - COG/Math	% - COG/Math
2018	105,869	52,201	49%	46,080	44%	32,115	30%
2019	116,219	61,416	53%	52,987	46%	37,946	33%
2020	118,854	66,544	56%	56,031	47%	41,078	35%
2022	110,101	60,587	55%	50,911	46%	37,299	34%
2023	105,603	60,730	58%	50,477	48%	37,560	36%



# Table 3(a): 2018 - Overall Readiness in Student Groups

Year	Student Group	N - Student Group	Readiness % (14 indicators)
2018	OVERALL Readiness	105,869	24%
2018	IEP	9,959	11%
2018	LEP	27,120	15%
2018	LOW INCOME	52,837	16%
2018	NON IEP	95,910	25%
2018	NON LEP	78,749	27%
2018	NON LOW INCOME	53,032	30%

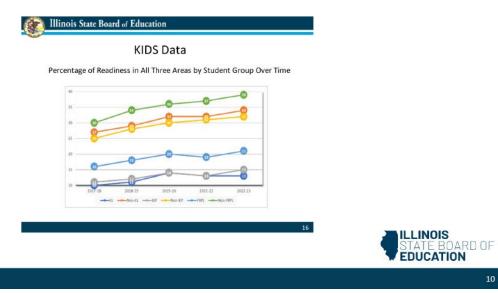


Table 3(b): 2019 -	Overall	Readiness	in	Student	Groups
--------------------	---------	-----------	----	---------	--------

Year	Student Group	N - Student Group	Readiness % (14 indicators)
2019	OVERALL Readiness	116,219	26%
2019	IEP	13,182	12%
2019	LEP	29,776	17%
2019	LOW INCOME	57,789	18%
2019	NON IEP	103,037	28%
2019	NON LEP	86,443	29%
2019	NON LOW INCOME	58,430	34%



# **Overall Readiness – Student Groups**



#### Table 3(c): 2020 - Overall Readiness in Student Groups

Year	Student Group	N - Student Group	Readiness % (14 indicators)	
2020	OVERALL Readiness	118,854	29%	
2020	IEP	12,497	14%	
2020	LEP	20,123	14%	
2020	LOW INCOME	55,455	20%	
2020	NON IEP	106,357	30%	
2020	NON LEP	98,731	32%	
2020	NON LOW INCOME	63,399	36%	

ILLINOIS STATE BOARD OF EDUCATION

#### Table 3(d): 2022 Overall Readiness in Student Groups

Year	Student Group	N - Student Group	Readiness % (14 indicators)
2022	OVERALL Readiness	110,101	28%
2022	IEP	13,755	13%
2022	LEP	19,381	10%
2022	LOW INCOME	53,663	19%
2022	NON IEP	96,346	31%
2022	NON LEP	90,720	32%
2022	NON LOW INCOME	56,438	37%



#### Table 3(e): 2023 Overall Readiness in Student Groups

Year	Student Group	N - Student Group	Readiness % (14 indicators)
202	3 OVERALL Readiness	105,603	30%
202	3 IEP	12,738	15%
202	3 LEP	18,776	13%
202	3 LOW INCOME	51,334	21%
202	3 NON IEP	92,865	32%
202	3 NON LEP	86,827	34%
202	3 NON LOW INCOME	54,269	39%

ILLINOIS STATE BOARD OF EDUCATION

#### Table 3(f): 2018-23 IEP/Non-IEP Readiness

Year	Student Group	N - Student Group	Readiness % (14 indicators)	
201	B IEP	9,959	11%	
201	NON IEP	95,910	25%	
201	IEP	13,182	12%	
201	NON IEP	103,037	28%	
202	D IEP	12,497	14%	
202	NON IEP	106,357	30%	
202	2 IEP	13,755	13%	
202	2 NON IEP	96,346	31%	
202	IEP	12,738	15%	
202	NON IEP	92,865	32%	



#### Table 3(g): 2018-23 LEP/Non-LEP Readiness

Year	Student Group	N - Student Group	Readiness % (14 indicators)	
2018	LEP	27,120	15%	
2018	NON LEP	78,749	27%	
2019	LEP	29,776	17%	
2019	NON LEP	86,443	29%	
2020	LEP	20,123	14%	
2020	NON LEP	98,731	32%	
2022	LEP	19,381	10%	
2022	NON LEP	90,720	32%	
2023	LEP	18,776	13%	
2023	NON LEP	86,827	34%	

ILLINOIS STATE BOARD OF EDUCATION

Year	Student Group	N - Student Group	Readiness % (14 indicators)
201	B LOW INCOME	52,837	16%
201	NON LOW INCOME	53,032	30%
201	LOW INCOME	57,789	18%
201	NON LOW INCOME	58,430	34%
202	LOW INCOME	55,455	20%
202	NON LOW INCOME	63,399	36%
202	2 LOW INCOME	53,663	19%
202	2 NON LOW INCOME	56,438	37%
202	B LOW INCOME	51,334	21%
202	NON LOW INCOME	54,269	39%

#### Table 3(h): 2018-23 Low income/Non-Low income Readiness



#### Appendix F: KTF3272024

## Agenda

- Data
- Definitions
- Density Maps
- State Level Summary
- By Region Tabular
- By Region (2023)
- Student Demographics

- KIDS Readiness Rates By Domain Type
- KIDS Readiness Rates By Number of Domains Ready
- Cohort Assessment Data
- IAR Grade 3 Proficiency Rates by Cohort Year
- By Region (5 Year Summary) IAR Grade 4 Proficiency Rates by Cohort Year
  - KIDS Readiness & Grade 3 IAR Proficiency Rates
  - KIDS Readiness & Grade 4 IAR Proficiency Rates

#### Interactive Data Display at https://tinyurl.com/5yb78ckf



ILLINOIS EDUCATION

## Data for the Kindergarten **Task Force**

March 27, 2024

## How is Full Day & Partial Day Data Collected?

- There is no clear "full day" or "half day" kindergarten program indicator collected in SIS.
- SIS collects the Percent Daily Attendance (PDA) of a student's enrollment
  - While 1.0 or 0.5 is most typical, values can range from 0.01 to .99
  - A student can have multiple enrollments that add up to 1.0

Why Differences B	etween Data Sets?
November 2023 Data	March 2024 Data
Included if Kindergarten enrollment data only	Must have BOTH kindergarten enrollment AND KIDS data (district count lower)
Any enrollment less than 0.75 counted as offering Half Day kindergarten	Divides districts into Full Day / Half Day / Hybrid by percentage of students with enrollments less than 0.75.
One School Year SY2022-23	Multiple School Years SY2017-18 through SY2022-23

- Why change methodology?
  - A district with 998 PDA 1.0 students and 2 PDA 0.5 students isn't offering half day kindergarten. They have 2 students that attend school less than full time.

3

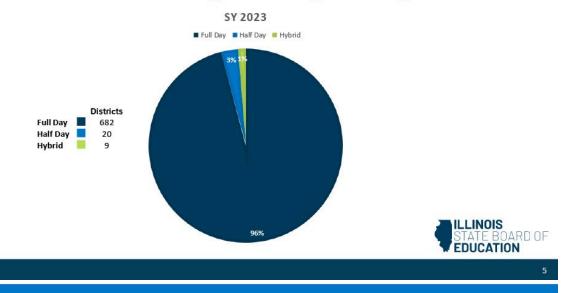
#### How were Full, Half & Hybrid Districts Distinguished for this Analysis?

Hybrid	
A district where r full day enrollments f day enrollments are ajority (75% or more)	
% full day / 40% half day % full day / 50% half day % full day / 69% half day	
0	

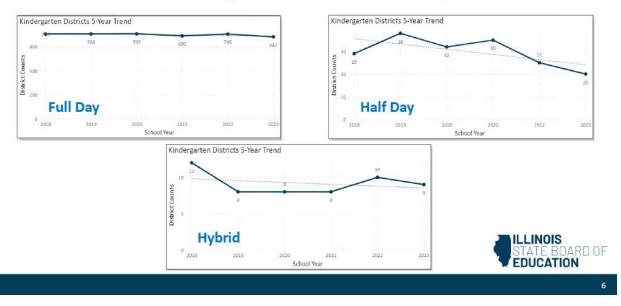
- Given the range of district sizes from smallest (3) to largest (23,392), a percentage threshold makes more sense than a numeric threshold
- Seventy-five percent was a good fit for the distribution of district sizes



## What is the Current Composition of District Kindergarten Programming?



## What Patterns Emerge in a 5-Year Summary & Trend?

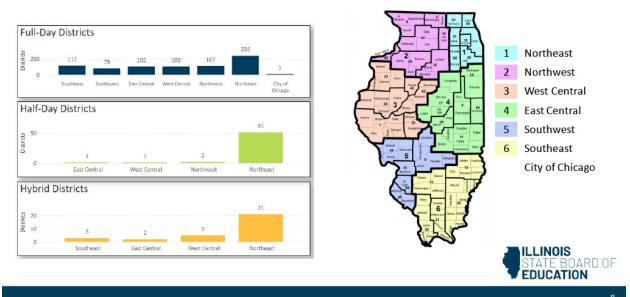


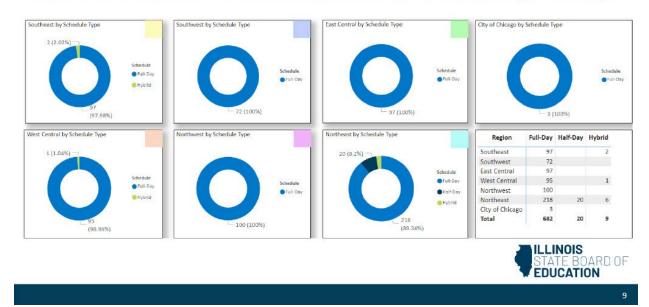
### Where are the Majority of Full, Half & Hybrid Districts Located?



7

#### How are Full, Half & Hybrid Districts Distributed by Region?



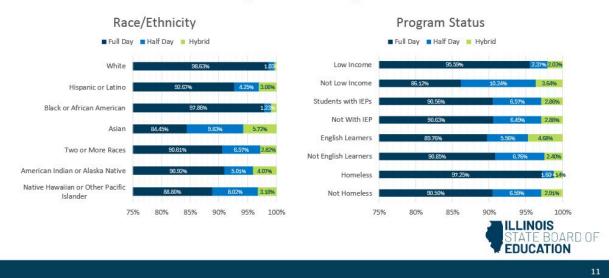


#### How Does Current Programming Differ by Region (SY 2023)?

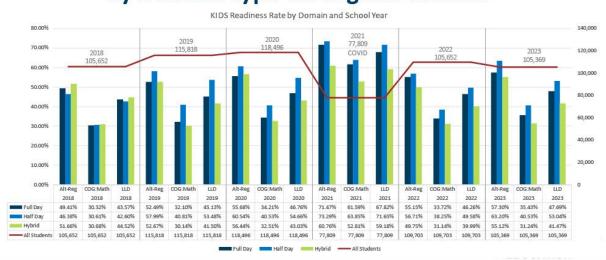
## Why Do District Counts by Region Change Over Time?

School Year		2018	2019	2020	2021	2022	2023
Region	Schedule	Count	Count	Count	Count	Count	Count
Southeast	Total	110	112	108	108	107	99
Region 6	Full-Day	110	112	108	107	107	97
	Hybrid				1	5 P 26	2
Southwest	Total	78	79	79	77	77	72
Region 5	Full-Day	78	79	79	77	77	72
ast	Total	102	102	101	100	100	97
Central	Full-Day	100	101	99	100	100	97
Region 4	Half-Day		1	1			
	Hybrid	2		1			
West Central	Total	101	101	102	99	101	96
Region 3	Full-Day	100	100	101	98	99	95
	Half-Day				1		
	Hybrid	1	1	1		2	1
Northwest	Total	107	107	106	103	104	100
Region 2	Full-Day	107	107	106	101	104	100
	Half-Day				2		
Northeast	Total	245	246	247	241	247	244
Region 1	Full-Day	207	202	210	202	214	218
	Half-Day	29	37	31	32	25	20
	Hybrid	9	7	6	7	8	6
City of Chicago	Total	4	5	4	5	4	3
	Full-Day	4	5	4	5	4	3
Total		747	752	747	733	740	711

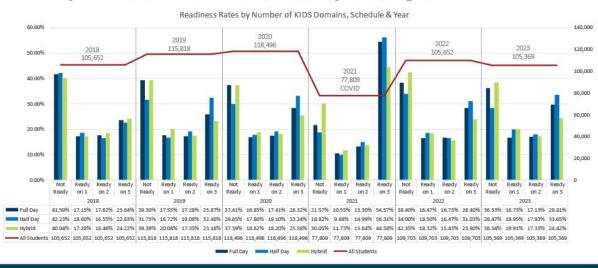
# What are the Demographics & Program Status of Students in Full, Half & Hybrid Districts?



## Are There Differences in KIDS Readiness Rates By Domain Type & Program Model?



44



#### Are There Differences in KIDS Readiness Rates by Number of Domains Ready & Program Model?

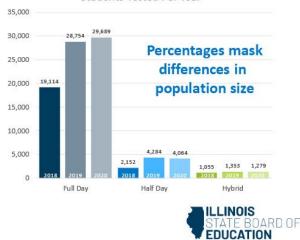
13

#### What are the Important Considerations for Data Interpretation?



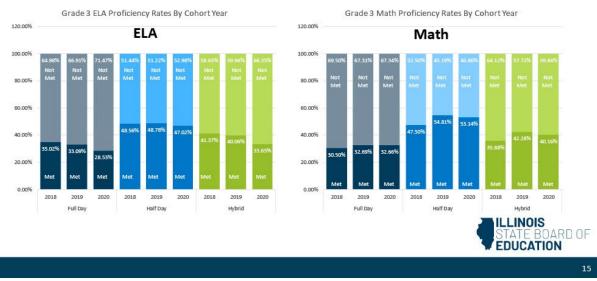
The grade 3 experience of cohort 2018 was substantively different from that of 2019 & 2020.

The early learning experience of cohorts 2019 & 2020 were different from that of 2018.

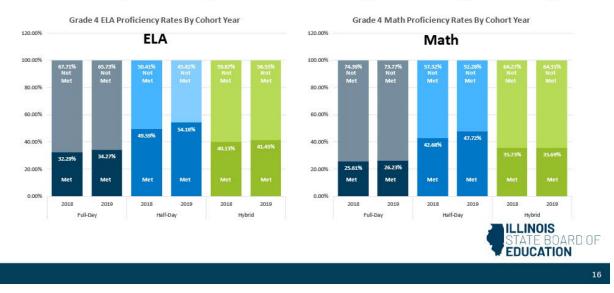


Students Tested Per Year

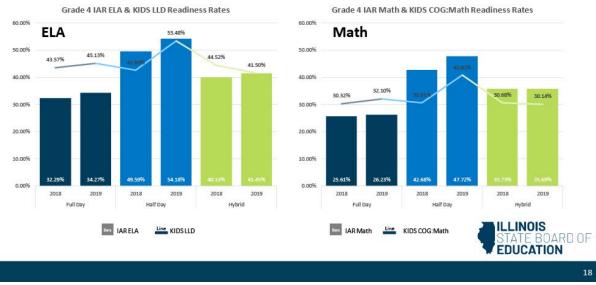




## Are There Differences in IAR Grade 4 Proficiency Rates by District Kindergarten Programming?







#### Are There Differences in KIDS Domain Readiness Rates Compared to Grade 3 IAR Proficiency Rates?



#### Appendix G: Full-Day Kindergarten Survey Questions

#### 1. District Name

2. List all buildings (or buildings with spaces) in the district that are **not currently used for** - but could be made available for -- classroom space **without creating different facilities issue(s)**. If you are entering information for multiple buildings, put each building on a separate line beginning with the school name.

#### Example: Former Greenfield School

3. What is the current total number of grade-level classrooms in the building(s)? Place each building on a separate line beginning with the school name.

4. For the building(s) you indicated could house full-day kindergarten, what is the current total number of classrooms in the building not used as classrooms? Place each building on a separate line beginning with the school name.

5. For the building(s) you indicated could house full-day kindergarten, what is the current average square footage of classroom space for each building? Place each building on a separate line beginning with the school name.

6. For the building(s) you indicated could house full-day kindergarten, what is the number of projected additional students in SY 2027-28 if full-day kindergarten is offered? Place each building on a separate line beginning with the school name.

7. In order to offer full-day kindergarten by SY 2027-28, I believe my district will (Question7 requested respondents select from *Strongly Agree, Agree, Disagree, Strongly Disagree, and N/A*):

• Have adequate space utilizing current school buildings.

• Reorganize how classrooms are used within current school buildings in order to have adequate space. This may include reorganizing attendance centers and/or reorganizing within a school building.

- Need to purchase land for new addition or school building.
- Need to build an addition of classrooms to current school buildings in order to have adequate space.

• Need to build an addition for other spaces (cafeteria, gymnasium, specialist classrooms, office space, etc.) to current school buildings in order to have adequate space.

• Need to build a new school building in order to have adequate space.

• Have sufficient land available to complete the necessary construction (whether to existing buildings or of a new building), if needed.

- Have adequate financial resources to build a new school building, if needed.
- Have adequate financial resources to build an addition to a current school or schools, if needed.

• Have voter support to pass a building referendum (approval of the new building or addition(s)), if needed.

• Have voter support to pass a bond referendum to support a new building or addition(s) (approval of bond issue for a new building or addition), if needed.

• Have adequate pool or access to potential new teaching staff to support full-day kindergarten.

8. Is there property or land adjacent to your current facilities that could be used for expansion, if needed?

9. Please provide any additional details relevant to your responses to the previous questions.

10. If your district will need to build an addition or new school building, please estimate the approximate additional square footage of space that will be needed.

11. When considering your district's ability to provide full-day kindergarten beginning in SY 2027-28, please provide a listing and estimation of anticipated startup costs. Examples:

*\$250,000 Reorganizing district attendance centers* 

\$3,750,000 Building an addition to Grant Elementary School

*\$270,000* Four additional teachers (first-year cost only)

\$325,000 Two additional bus routes (driver cost, bus costs, etc.)

**12**. Please share any other factors that may impact your district's ability to provide space for full-day kindergarten classrooms.

13. Please share additional data or recommendations that can inform the planning and implementation of full-day kindergarten in all elementary and unit schools districts in Illinois beginning in SY 2027-28.